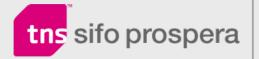
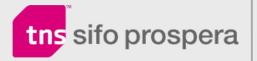
Fixed Income 2012 Norway



Facts about the Survey & Definitions

Credit Products	38 interviews Minimum turnover the past 12 months, NOK billion	Tier 1 19 5	Tier 2 19 0,25			
Government Securities	Interviews Minimum turnover the past 12 months, NOK billion	All 24	Tier 1 14 4			
Interviewees	Portfolio managers & traders					
Response Rate	79 per cent					
Method & Time	Telephone interviews by TNS SIFO Prospera's interviewers, January 30 th till February 21 st , 2012					
Overall Performance	Weighted average of criteria covering a dealer's general features, sales' performance, analytical competence and price quoting. Scale 1-5. Each criterion is weighted by its importance.					
	Dealers of which less than 7-8 interviewees have an opinion are excluded. For Credit Products only dealers included in Tier 1 and Tier 2 constitute the base for the ranks in the All Interviewee category, for Government Securities dealers included in Tier 1.					
	Dealers with an equal overall performance score are on the top list placed in order according to their market penetration. Asterisk * marks tied ranks.					
Rank Market Penetration	Market penetration is measured by the percentage of organisation certain dealer as a trading partner during the past 12 months.	ons ment	ioning a			

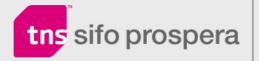
Fixed Income 2012 Norway



Overall Performance Top 5 Credit Products

All Interviewees Industry mean value 3,82	Rank 1 2 3 4 5	4,25 3,94 3,91 3,83	Dealer DNB Markets SEB Fokus/Danske Markets Nordea Swedbank First Securities	Rank Market Penetration 1 3 4 2 5
Tier 1 Industry mean value 3,81	1 *2 *2 4 5	4,03 4,03 3,93	DNB Markets Fokus/Danske Markets SEB Swedbank First Securities Nordea	*1 *1 *1 *1 *1
Tier 2 Industry mean value 3,77	1 2 3 4 5	3,94 3,83 3,77	DNB Markets Nordea SEB Fokus/Danske Markets Swedbank First Securities	1 2 3 4 5

Fixed Income 2012 Norway



Overall Performance Top 5 Government Securities

All Interviewees	Rank	Mean Value	Dealers	Rank Market Penetration
Industry mean value 3,90	1	4,22	DNB Markets	1
	2	3,97	SEB	4
	*3	3,86	Nordea	*2
_	*3	3,86	Fokus/Danske Markets	*2
	5	3,62	Handelsbanken	5
Tier 1				
Industry mean value 3,97	1	4,33	DNB Markets	1
	2	4,11	SEB	*3
	3	3,97	Fokus/Danske Markets	2
	4	3,84	Nordea	*3
	5	3,63	Handelsbanken	*3